# Napa 1,724 sq. ft.

## **COURTYARD** OPT. COFFERED CEILING 8'-6" PRIMARY SUITE **OUTDOOR LIVING SPACE** DOOR OPT. COFFERED CEILING 9'-4" RIMARY BATH (0) **GREAT ROOM** DINING MEDIA 10'-0" CLG 14'-10"x 14|-4" 10'-0" CLG 10'-6"x 14'-4 PWDR DW O LNDRY KITCHEN 10'-0" CLG. PAN. COAT **DEN** L2'-10"x 10'-6" **FOYER** OPT. COFFERED CEILING 8'-6" 2 CAR GARAGE 19'-4" x 22'-3" BATH ENTRY 10'-0" CLG BEDROOM 2 SUITE 13'-2"x 11'-0" LINE AT ALTERNATE ELEVATION B

## Courtyard Villa Series

#### **PebbleCreek**

- 2 Bedroom Suites, 2 Baths
- Powder Room
- Great Room with Media Alcove
- Spacious Den
- Dining Area
- Grand Kitchen Island
- Walk-In Pantry
- Luxurious Primary Bath 42" x 60" Soaking Tub & 42" x 48" Shower and Built-in Seat
- Laundry Room
- Deep 2- Car Garage
- 9' & 10' Ceiling Heights
- Enclosed Courtyard with Gate
- 274 sq. ft. Covered Outdoor Living Space



Exterior Design A



Exterior Design B

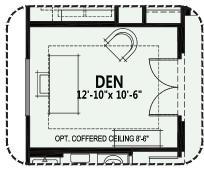
Standard
Livable Space
Standard
Concrete Areas



## Napa 1,724 sq. ft.

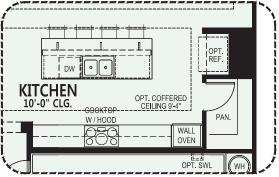
#### **PebbleCreek**

At PebbleCreek, you can personalize your home with a variety of options and features.

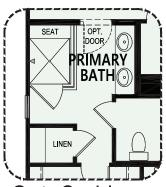


Opt. Doors at Den





Alternate Kitchen



Opt. Curbless Shower



Opt. 12080 SGD with Window



Opt. 12080 SGD

Due to the variety of options allowing you to personalize your home, there may be some options which cannot be combined due to structural limitations. Please check with your New Home or Design Consultant.